Husqvarna®



LGT2554

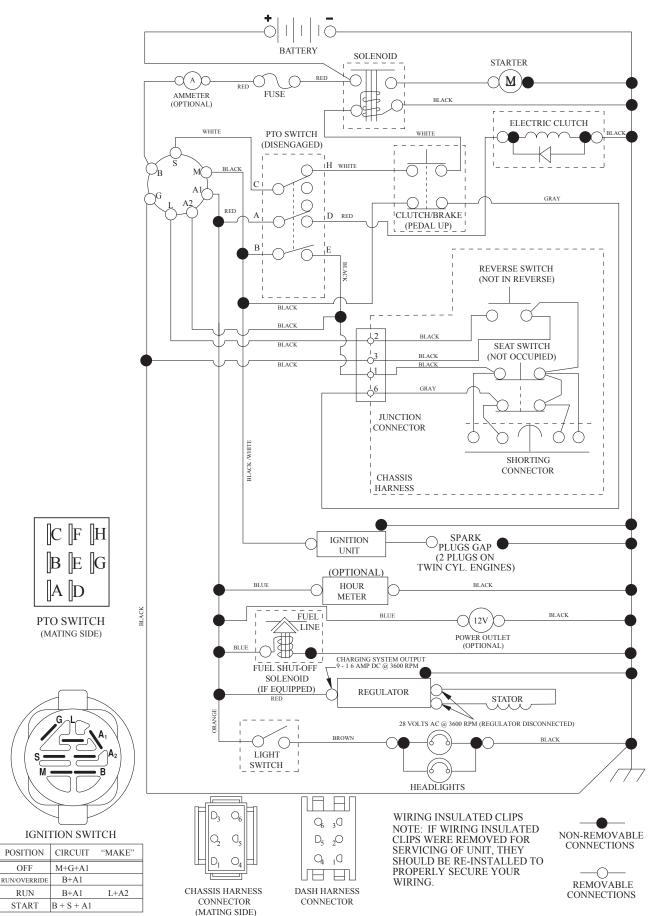
Part's Manual

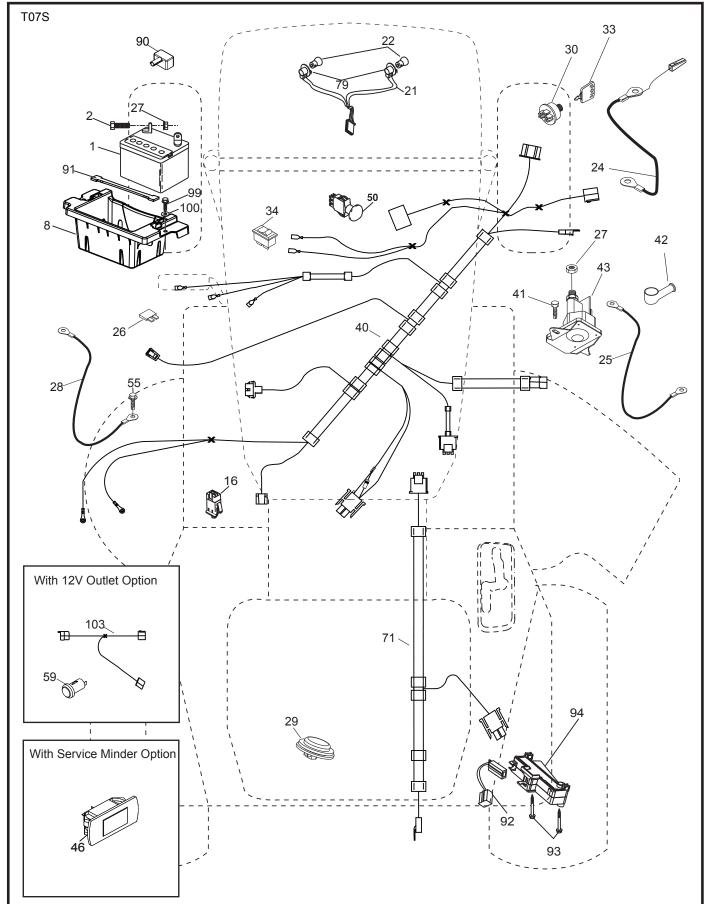
Gasoline containing up to 10% ethanol (E10) is acceptable for use in this machine. The use of any gasoline exceeding 10% ethanol (E10) will void the product warranty.

532 43 19-18 Rev. 3

TRACTOR - MODEL NO. LGT2554 (96045001504), PRODUCT NO. 960 45 00-15 SCHEMATIC

SCH12





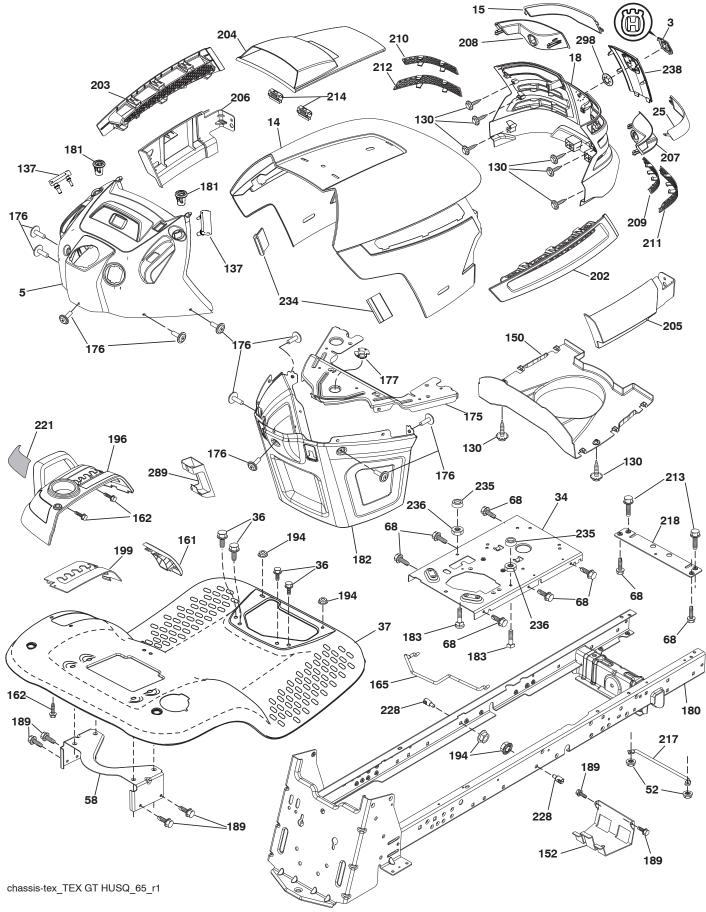
TRACTOR - MODEL NO. LGT2554 (96045001504), PRODUCT NO. 960 45 00-15 ELECTRICAL

TRACTOR - MODEL NO. LGT2554 (96045001504), PRODUCT NO. 960 45 00-15 ELECTRICAL

	PART NO.	DESCRIPTION
1 2 8 16 21 22 24 25 26 27 28 29 30 33 40 41 42 43 46 55 59 71 79 90 91 92 93	532 16 34-65 874 76 04-12 532 18 64-91 532 17 61-38 532 18 37-59 532 00 41-52 532 40 02-53 532 41 28-95 532 17 51-58 873 51 04-00 532 14 54-91 532 40 15-45 532 19 33-50 532 41 19-33 532 11 07-12 532 40 11-04 817 72 04-08 532 13 15-63 532 19 25-07 532 40 17-63 532 19 61-12 817 06 05-12 532 40 03-03 532 19 42-76 532 19 02-70 532 19 25-40	Battery Bolt Hex Hd 1/4-20 unc x 3/4 Battery Box Switch Interlock Harness Socket Light Bulb, Light #1156 Cable Battery Cable Starter Fuse Nut Keps Hex 1/4-20 unc Cable Ground 21" Blk 6 Ga. Switch Seat Switch Ign Key/Chain Switch Light/Reset Harness Ign. Dash Screw Thd Cut 1/4-20 x 1/2 Cover Terminal Red Solenoid Gauge Hourmeter Switch PTO Screw Thdrol 5/16-18 x 3/4 Outlet 12-Volt Harness Ign Chassis Socket Asm Bulb Cover Terminal Battery Strap Battery Harness Pigtail Reverse Switch Screw Plastite 10-14 X 2.00
94 99 100 103	532 19 18-34 817 67 04-12 819 09 14-16 532 40 79-62	Module Reverse ROS Screw Hexwsh Thdrol 1/4-20 x 3/4 Washer 9/32 x 7/8 x 16 Ga. Harness Pigtail 12 V Outlet

NOTE: All component dimensions given in U.S. inches 1 inch = 25.4 mm

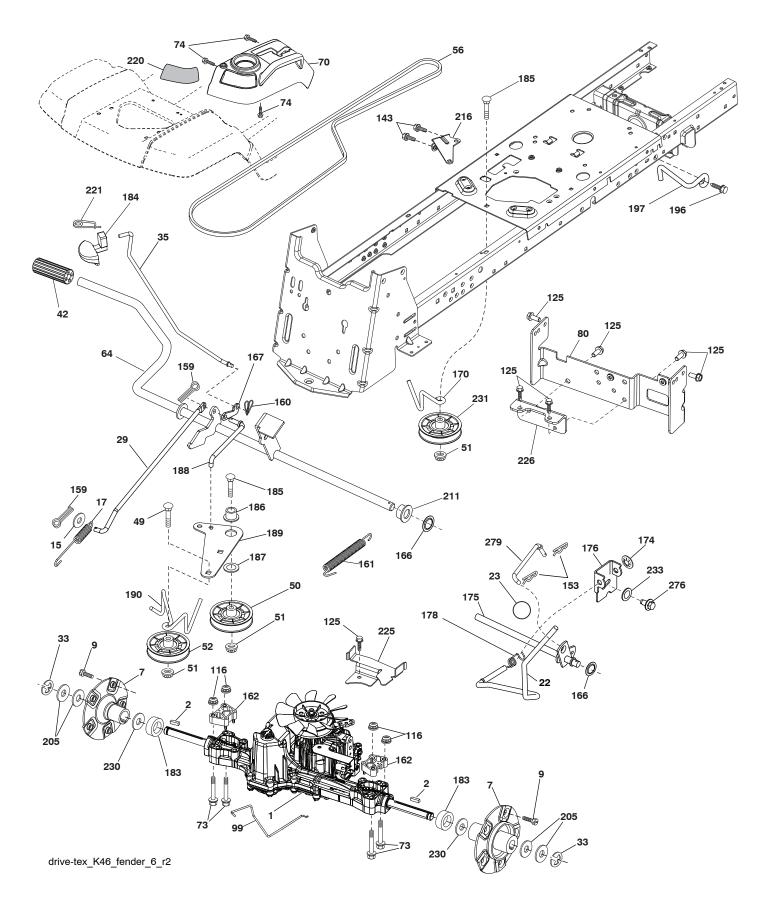
TRACTOR - MODEL NO. LGT2554 (96045001504), PRODUCT NO. 960 45 00-15 CHASSIS



TRACTOR - MODEL NO. LGT2554 (96045001504), PRODUCT NO. 960 45 00-15 CHASSIS

KEY NO.	PART NO.	DESCRIPTION	KEY NO.	PART NO.	DESCRIPTION
3 5 14 15 18 25 34 36 37 52 58 68 137 152 161 162 165 175 176 181 182 183 194 196	532 40 50-12 532 44 84-43 532 41 10-46 532 19 89-07 532 40 86-07 532 19 89-06 532 19 61-25 817 06 05-12 532 40 18-25 873 68 05-00 532 19 43-14 817 49 05-08 532 41 63-58 532 40 75-90 532 19 85-12 532 19 95-35 532 40 18-26 532 14 24-32 532 19 68-26 532 19 63-04 532 40 07-76 532 19 52-27 532 19 54-77 532 40 30-25 532 40 68-59 874 52 05-20 817 00 05-12 873 90 05-00 532 40 02-99	Logo Dash Hood Asm. Lens LH Grille Asm. Lens RH Plate Engine Screw 5/16-18 \times 3/4 Fender Nut Crown Lock 5/16-18 Bracket Fender Screw 5/16-18 \times 1/2 Screw #10 \times .750 BOS Thread Bumper Dash Duct Heat Hood Shield Browning/Debris Console Fuel Window Screw Hex Wsh Hi-Lo 1/4 \times 1/2 Bracket Support Tank Crossmember Screw 10-24 \times 5/8 Bushing Steering Chassis Bushing Mtg. Fender Crgo. Dash Lower Bolt 5/16-18 \times 1-1/4 Screw 5/16-18 \times 3/4 Nut Lock Hex Flange 5/16-18 Console Asm. Deck Lift	202 203 204 205 206 207 208 209 210 211 212 213 214 217 218 221 228 234 235 236 238 238 298	532 40 30-48 532 40 30-76 532 41 66-13 532 40 17-09 532 40 17-11 532 19 71-98 532 19 71-98 532 19 91-30 532 19 91-30 532 19 91-31 532 19 91-32 532 19 91-33 874 76 05-12 532 19 91-45 532 40 91-67 532 19 63-95 532 19 89-09 532 19 51-61 532 40 47-42 532 40 61-29 873 93 05-00 532 40 86-06 532 40 35-71 532 11 04-52	Vent Side Hood RH Vent Side Hood LH Vent Asm Hood Top Skirt Hood Side RH Skirt Hood Side LH Bezel RH Bezel LH Insert Hex Top RH Insert Hex Top LH Insert Hex Bottom LH Bolt Hex Hd 5/16-18 unc x 3/4 Clip Retainer Rod Pivot Hood Stop Reflector LH Stud Fastener Bumper Hood Spacer Fender Nut Center Lock 5/16-18 unc Trim Plug Cruise/Phone Nut Push
199	532 19 82-59	Plate Deck Lift		1 inch = 25.4	

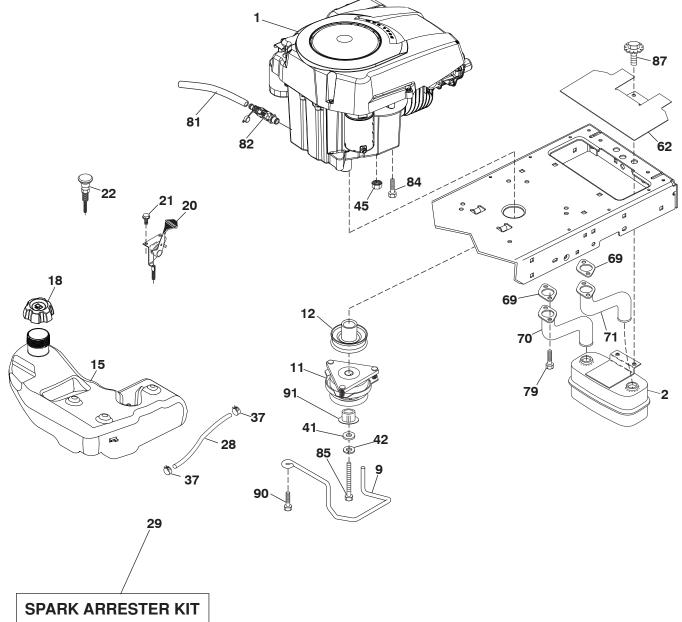
TRACTOR - MODEL NO. LGT2554 (96045001504), PRODUCT NO. 960 45 00-15 DRIVE



TRACTOR - MODEL NO. LGT2554 (96045001504), PRODUCT NO. 960 45 00-15 DRIVE

KEY NO.	PART NO.	DESCRIPTION	KEY NO.	PART NO.	DESCRIPTION
1		Transaxle, TUFFTORQ K46 AW	167	532 40 52-57	Latch Brake Parking
•		(Internal parts not available)	170	532 41 34-30	Keeper Belt Centerspan
2	532 18 62-11		174	532 19 72-89	Nut Push
7	532 19 98-44	Hub Asm. Wheel Rear 22"TX GT.06	175	532 40 62-08	Shaft Asm Shift
9	532 14 00-80	Bolt Hub Wheel Rear	176	532 19 62-14	Arm Clevis Rod Shift
15	819 13 13-16	Washer 13/32 x 13/16 x 16 Ga.	178	532 19 74-56	Spring Shift
17 22	532 41 36-78	Spring Brake Rod Shift	183	532 40 04-24	Spacer Split
22	532 19 73-29 532 14 08-45	Knob	184 185	532 40 31-18	Handle Parking Brake
23 29	532 40 38-06	Rod, Brake	186	872 11 06-22 532 19 43-21	Bolt Rdhd Sqnk 3/8-16 x 2-3/4 Gr. 5 Spacer Retainer
33	812 00 00-01	Ring E	187	819 13 32-10	Washer
35	532 19 95-91	Rod Brake Park	188	532 19 43-23	Link Clutch Ground Drive
42	532 12 48-72	Cover Foot Pedal	189	532 19 43-17	Bellcrank Ground Drive
49	872 11 06-14	Bolt	190	532 19 43-18	Keeper Bellcrank Ground Drive
50	532 19 43-27	Pulley Idler Flat	196	817 00 06-16	Screw 3/8-16 x 1
51	873 90 06-00	Lock Nut 3/8-16	197	532 19 97-69	Link Clutch Anti-Rotation
52	532 19 43-26	Idler V-Groove 910" Offset	205	532 12 17-48	Washer
56	532 13 09-69	V-Belt Drive	211	532 19 62-12	Bushing Brake Shaft
64	532 19 62-00	Shaft Asm. Pedal Brake Control	216	532 19 61-31	Bracket Pulley Idler
70	532 40 02-98	Console Asm.	220	532 19 89-08	Reflector RH
73	874 49 05-60	Bolt Hex Flghd 5/16-18 3.75	221	532 40 31-87	Retainer Spring Clip Handle
74	532 14 24-32	Screw 1/4 x 1/2	225	532 40 33-19	Keeper Belt Trans.
80	532 41 00-24	Strap Torque	226	532 40 08-31	Bracket Mount Torque
99	532 41 57-43	Rod Bypass	230	532 18 89-67	Washer Hardened
116	873 90 05-00	Nut Lock Hex Flange 5/16-18	231	532 40 72-87	Idler V-Groove 1.688" Offset
125	817 00 05-12	Screw 5/16-18 x 3/4	233	532 40 52-96	Washer Serrated
143	817 49 05-08	Screw 5/16-18 x 1/2	276	874 78 07-16	Bolt 7/16-14 x 1 Gr. 5
153	532 12 47-88	Retainer Spring	279	532 40 62-07	Link Shift
159	876 02 04-12	Pin Cotter 1/8 x 3/4			
160	532 16 94-84	Retainer Clip			
161	532 10 57-09	Spring Return Clutch			
162	532 19 57-85	Spacer Transaxle 18 and 22	NOTI		nt dimensions given in U.S. inches
166	532 42 83-05	Nut Push		1 inch = 25.4	mm

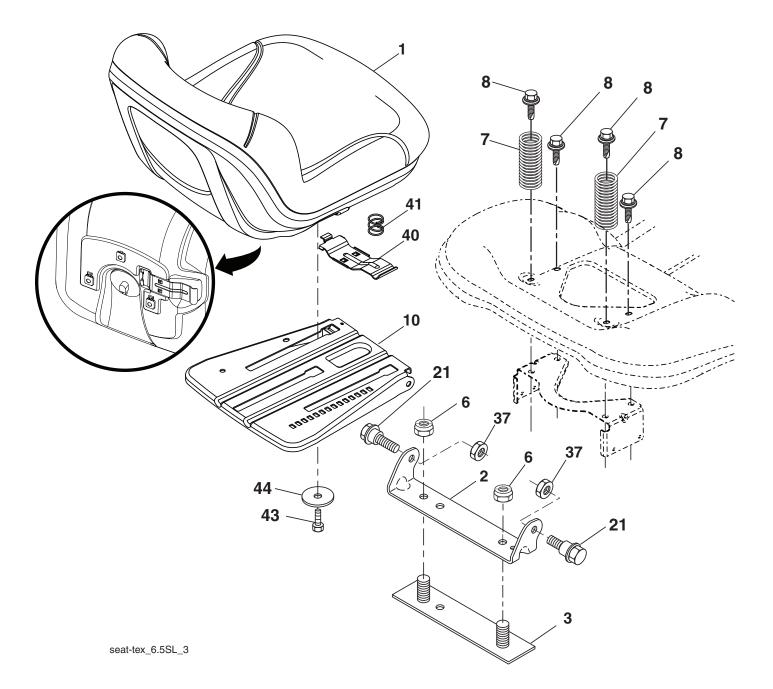
TRACTOR - MODEL NO. LGT2554 (96045001504), PRODUCT NO. 960 45 00-15 ENGINE



engine-tex_Kohl_19

KEY NO.	PART NO.	DESCRIPTION	KEY NO.	PART NO.	DESCRIPTION
1		Engine Kohl Model No. SV730-0040	62	532 14 66-29	Shield Heat Muffler
2	532 14 97-23	Muffler	69	532 18 60-54	Gasket
9	532 19 43-20	Keeper Belt Engine	70	532 14 66-99	Tube Exhaust LH
11	532 17 93-35	Clutch Electric	71	532 14 67-00	Tube Exhaust RH
12	532 19 43-43	Pulley Engine	79	532 19 23-34	Screw Socket Head 5/16-18 x .75
15	532 19 34-99	Tank Fuel 4.0	81	532 14 84-56	Tube Drain Oil Easy
18	532 43 02-17	Cap Fuel	82	532 42 82-87	Valve Drain Oil
20	532 18 29-37	Control Throttle	84	817 12 06-16	Screw 3/8-16 x 1
21	532 41 63-58	Screw #10 x .750 BOS Thread	85	532 17 99-53	Bolt Hex 7/16-20 x 3.75 Gr. 5
22	532 19 15-96	Control Choke	87	532 19 82-39	Bolt 5/16-18 unc x 1 w/Sems
28	532 40 11-35	Fuel Line	90	817 00 06-16	Screw 3/8-16 x 1
29	532 13 71-80	Spark Arrester Kit	91	532 18 74-95	Bushing
37	532 12 34-87	Clamp Hose			-
41	532 12 61-97	Washer 1-1/2 OD x 15/32 ID x .250			
42	810 04 07-00	Washer Lock 7/16	NOTI	E: All compone	nt dimensions given in U.S. inches
45	873 51 04-00	Nut Keps Hex 1/4-20 unc		1 inch = 25.4	

TRACTOR - MODEL NO. LGT2554 (96045001504), PRODUCT NO. 960 45 00-15 SEAT ASSEMBLY



KEY	PART
NO.	NO.

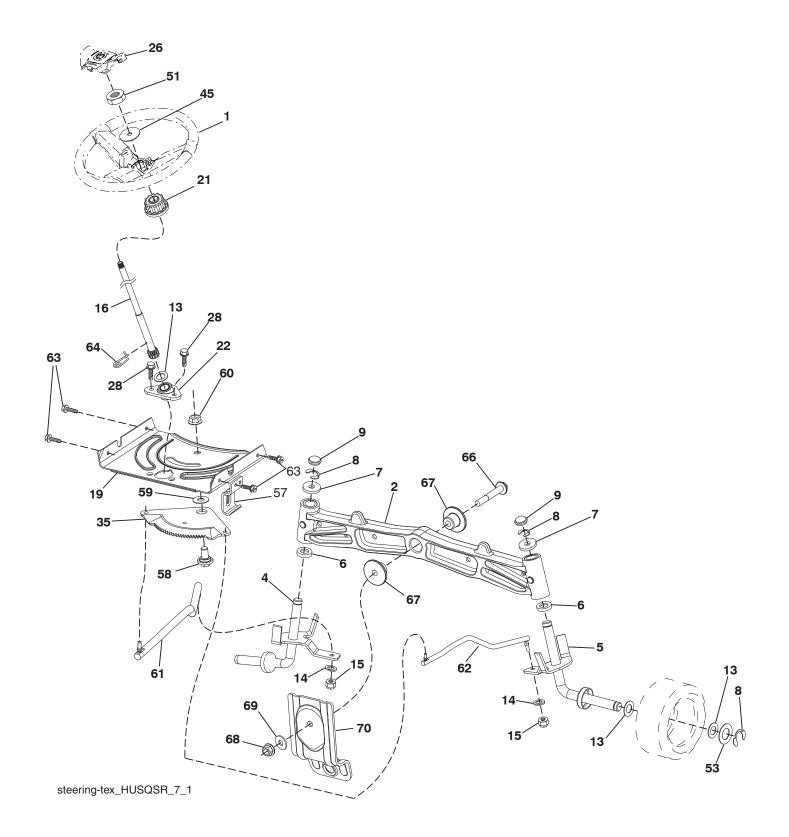
DESCRIPTION

1 2 3 6 7 8	532 42 40-68 532 18 01-66 532 14 06-75 873 80 06-00 532 12 41-81 532 17 18-77	Seat Bracket Pivot Fender Strap, Asm Fender Nut, Lock w/Ins. 3/8-16 unc Spring, Seat Cprsn Bolt 5/16-18 unc x 3/4 w/Sems
-		
10	532 19 69-77	Pan, Seat
21	532 17 18-52	Bolt, Shoulder 5/16-18

KEY NO.	PART NO.	DESCRIPTION
37 40 41 43 44	873 80 05-00 532 19 76-61 532 19 82-00 874 76 06-12 819 13 38-12	Nut, Lock 5/16-18 unc Handle Slide Seat Spring Latch Seat Bolt 3/8-16 x 3/4 Washer 13/32 x 2-3/8 x 12 Ga.

NOTE: All component dimensions given in U.S. inches 1 inch = 25.4 mm

TRACTOR - MODEL NO. LGT2554 (96045001504), PRODUCT NO. 960 45 00-15 STEERING ASSEMBLY

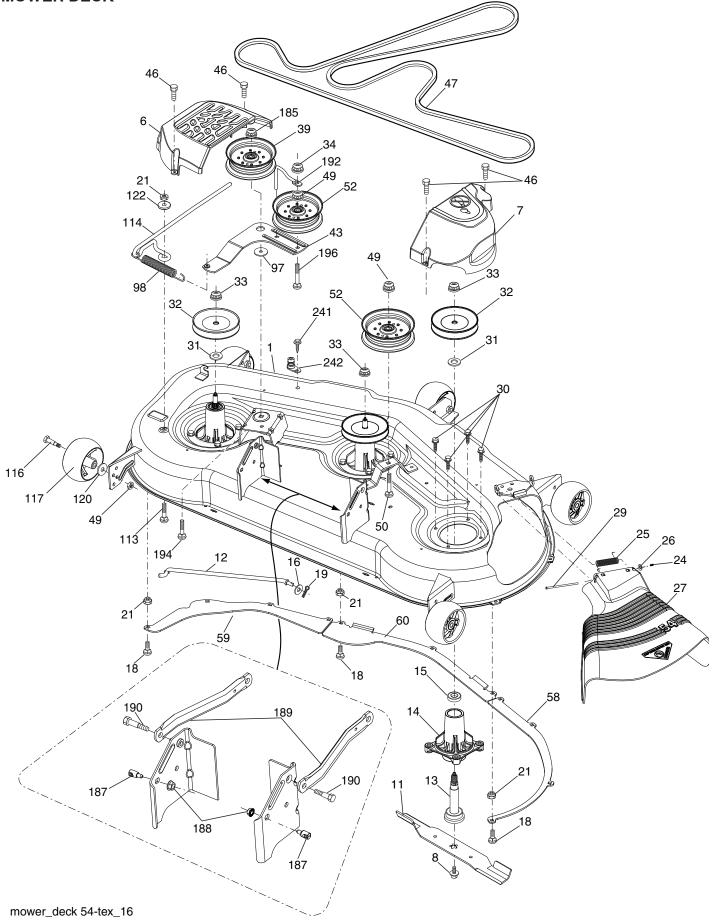


TRACTOR - MODEL NO. LGT2554 (96045001504), PRODUCT NO. 960 45 00-15 STEERING ASSEMBLY

	PART NO.	DESCRIPTION
1	532 41 64-80	Wheel, Steering
2	532 19 59-68	Axle Asm., Front
4	532 40 30-89	Spindle Asm., LH
5	532 40 30-90	Spindle Asm., RH
6 7	532 12 49-31 532 12 17-48	Bearing, Race Thrust Harden
8	812 00 00-29	Washer 25/32 x 1-5/8 x 16 Ga. Ring, Clip #T5304-75
9	532 12 12-32	Cap, Spindle
13	532 12 17-49	Washer 25/32 x 1-1/4 x 16 Ga.
14	810 04 06-00	Washer, Lock Hvy Hlcl Spr 3/8
15	873 54 06-00	Nut, Crown Lock 3/8-24 unf
16	532 40 82-19	Shaft Steering
19	532 19 47-29	Plate Steering
21	532 18 67-37	Adapter, Wheel Steering
22		Supt. Lower, Strg.
26		Insert, Wheel Steering
28		Screw 3/8-16 x 3/4
35	532 19 47-32	Gear, Sector Plate
45 51	819 18 38-12	Washer 9/16 x 2-3/8 x 12 Ga.
51 53		Nut Hex Jam Toplock 1/2-20 unf Washer Hardened .793 x 1.637 x .060
57		Bracket Upstop
58		Bolt Shoulder Sector Pivot CFM
59		Washer Thrust Sector Steering
60		Nut Flange Lock 5/8-11
61	532 19 47-40	Draglink, LH
62	532 19 47-41	Draglink, RH
63	817 00 05-12	Screw 5/16-18 x 3/4
64		Retainer Clip Spring Steering
66		Bolt Hex Fghd 7/16-14 x 3 Serr
67		Bushing PM Front Axle
68		Nut Lock Flange 7/16-14 Gr. 5
69 70		Washer 1.5 x .505 x .118
70	532 19 61-97	Bracket Deck Susp. Front

NOTE: All component dimensions given in U.S. inches 1 inch = 25.4 mm

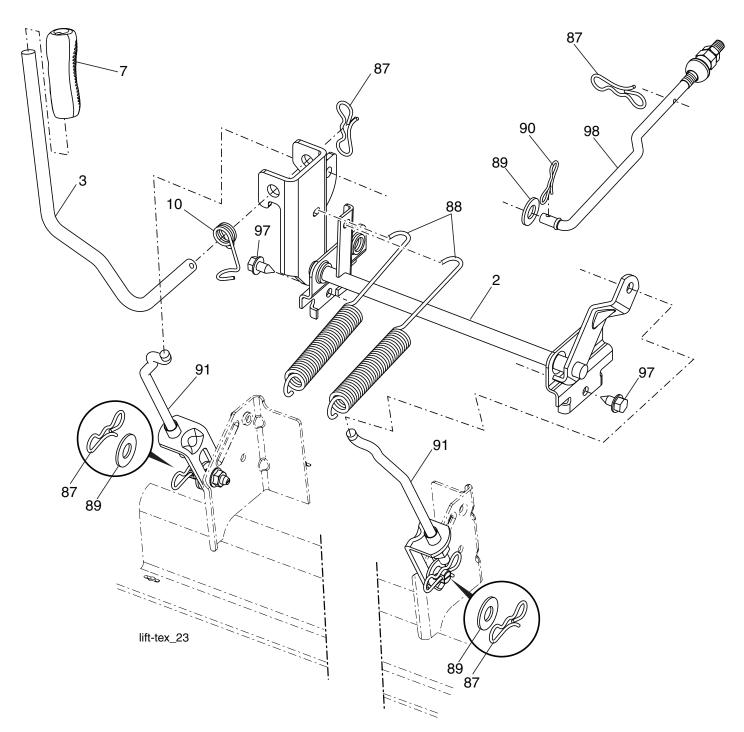
TRACTOR - MODEL NO. LGT2554 (96045001504), PRODUCT NO. 960 45 00-15 MOWER DECK



TRACTOR - MODEL NO. LGT2554 (96045001504), PRODUCT NO. 960 45 00-15 MOWER DECK

KEY NO.	PART NO.	DESCRIPTION	KEY NO.	PART NO.	DESCRIPTION
NO. 1 6 7 8 11 12 13 14 16 15 18 19 21 24 25 26 27 29 30 31 32 33 46 47 49 45 46 47 49 40 40 40 40 40 40 40 40 40 40	NO. 532 40 31-25 532 19 60-66 532 19 71-81 532 19 30-03 532 18 72-56 532 18 72-55 532 40 48-51 532 18 72-91 532 18 72-91 532 18 72-91 532 18 72-91 532 18 72-91 532 18 72-91 532 11 04-85 872 14 05-05 532 19 42-08 873 68 05-00 532 17 81-02 532 17 81-02 532 11 04-52 532 18 89-38 532 13 14-91 532 17 39-84 532 18 76-90 532 15 35-35 532 40 02-34 873 68 06-00 532 19 73-80 532 19 60-65 532 13 77-29 532 19 61-03 873 90 06-00	DESCRIPTION Deck Weldment Mower Cover Mandrel LH Cover Mandrel RH Bolt 7/16 Asm. Blade Blade Bagging Blade Mulching Rod Anti Sway Shaft Asm. w/Lower Bearing Housing, Mandrel Washer 3/8 Bearing, Ball, Mandrel Bolt Carriage 5/16-18 x 5/8 Pin Cotter 5/16 Bowtie Nut, Crownlock 5/16-18 unc Cap Sleeve Spring, Torsion Nut, Push Deflector Shield Rod, Hinge Screw, Thdroll Washer Head Washer, Spacer Mower Vented Pulley, Mandrel Nut, Flg. Top Lock Nut Crownlock 3/8-16 unc Pulley, Idler, Stationary LH Arm, Idler Screw, Thdroll. 1/4-20 x 5/8 Belt Deck Drive Nut, Lock Flg. 3/8-16 unc	NO. 58 59 60 97 98 113 114 116 117 120 122 185 187 188 189 190 192 194 196 241 242 	NO. 532 18 73-42 532 18 73-44 532 18 76-07 532 17 85-15 532 19 61-05 872 11 05-08 532 18 75-56 532 19 34-06 532 17 48-73 819 13 20-12 532 18 75-57 873 90 07-00 532 19 51-61 873 90 05-00 532 19 51-61 873 90 05-00 532 19 51-85 532 19 65-39 532 19 84-68 872 14 07-16 872 14 06-20 532 15 29-27 532 41 55-98 532 41 64-05 532 18 72-92 532 19 93-00	DESCRIPTION Baffle Right Baffle Center Washer Hardened Spring Drive Bolt Rdhd Sqnk 5/16-18 x 3/4 Rod Tension Relief Bolt, Shoulder Gauge Wheel Washer 13/32 x 1-1/4 x 12 Ga. Bushing Tension Relief Nut Lock Flange 7/16-14 Gr. 5 Stud Fastener w/"D" Anti-Rotation Nut Lock Hex Flange Arm Susp. Mower Rear Bolt Shoulder Keeper Belt Idler Bolt Carr Sqnk 7/16-24 x 2 Bolt Rdhd 3/8-16 x 2-1/2 Gr. 5 Screw Washout Port Coupling, Quick Connect Mandrel Assembly (Includes housing, shaft assembly, and bearing only - pulley/nut/washer and blade bolt/washers not in- cluded) Replacement Mower, Complete
50 52	872 11 06-16 532 19 73-79	Bolt Rdhd Sqnk 3/8-16 unc x 2 Pulley Idler	NOT	E: All componer 1 inch = 25.4	nt dimensions given in U.S. inches mm

TRACTOR - MODEL NO. LGT2554 (96045001504), PRODUCT NO. 960 45 00-15 MOWER LIFT



KEY NO.	PART NO.	DESCRIPTION
2 3	532 42 20-27 532 19 52-30	Shaft Asm., Lift Lever Asm., Lift RH
7	532 41 15-55	Grip, Lever
10	532 19 63-14	Spring Torsion
87	532 19 42-09	Pin Cotter 7/16 Bow Tie Lock
88	532 19 53-04	Spring Lift Assist
89	819 19 19-12	Washer Clear Zinc

KEY NO.	NO.	DE
90	532 19 42-08	Pin
91	532 40 34-07	Lin

DESCRIPTION

532 19 42-08	Pin Cotter 5/16 Bow Tie Lock
532 40 34-07	Link Lift Susp Mower Rear

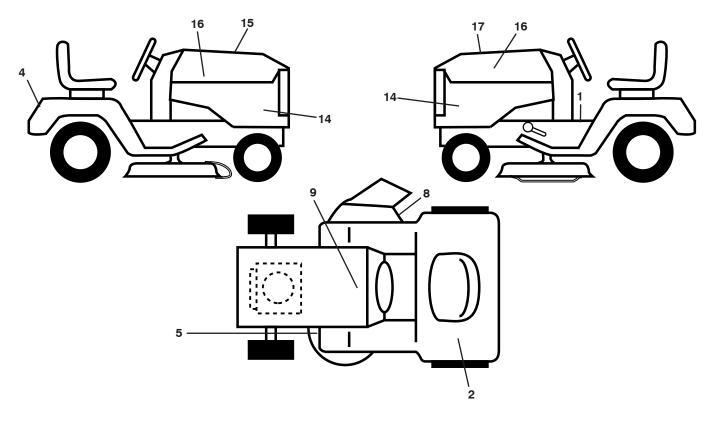
		Entre euop monor riou
'	817 00 06-12	Screw 3/8-16 x 3/4

98 532 19 52-64 Link Lift Susp. Front Mower

NOTE: All component dimensions given in U.S. inches 1 inch = 25.4 mm

97

TRACTOR - MODEL NO. LGT2554 (96045001504), PRODUCT NO. 960 45 00-15 DECALS



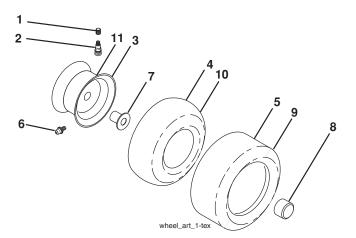
KEY PART

NO.	NO.	DESCRIPTION
1	532 41 91-38	Decal, Warning
2	532 42 38-30	Decal, Ethanol E85
4	532 19 15-54	Decal, Fender
5	532 17 84-55	Decal, Caution
8	532 19 87-85	Decal, Mower Sch.
9	532 14 50-05	Decal, Battery Dnge/Poi
14	532 42 36-38	Decal, Panel Side

KEY PART

NO.	NO.	DESCRIPTION
15	532 42 38-29	Decal, Warning Customer Resp.
16	532 42 91-96	Decal, Hood Logo
17	532 42 89-34	Decal, Replacement
	532 16 69-60	Decal, Bypass
	532 40 17-71	Pad, Footrest, LH
	532 40 17-70	Pad, Footrest, RH
	532 43 19-18	Manual, Owner's English
	432 43 19-19	Manual, Owner's Spanish

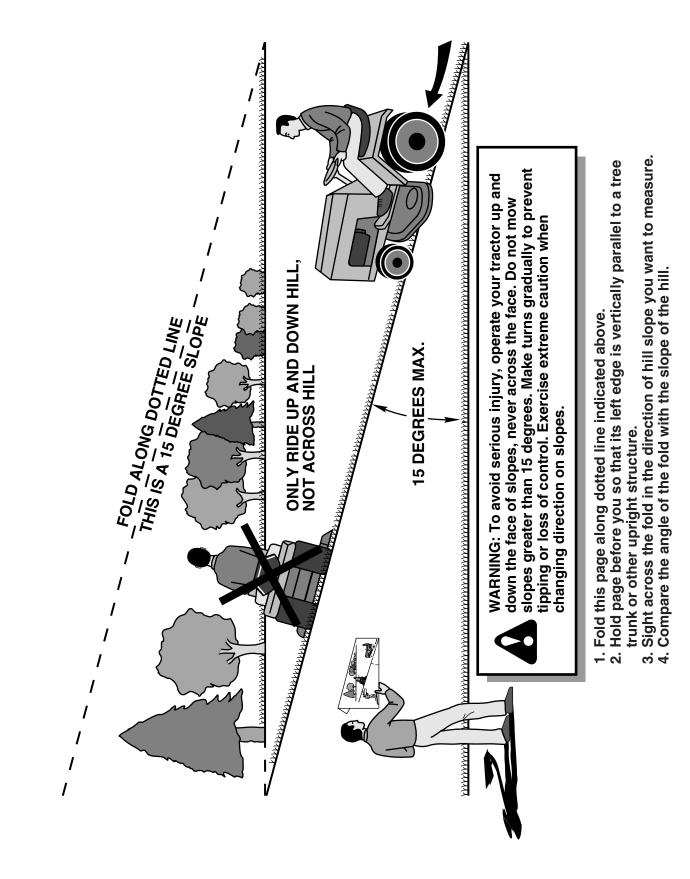
WHEELS AND TIRES



KEY NO.	PART NO.	DESCRIPTION
1	532 05 91-92	Cap, Valve, Tire
2	532 06 51-39	Stem, Valve
3	532 14 45-09	Rim Assembly, Front
4	532 00 81-34	Tube, Front (Service Item Only)
5	532 10 62-30	Tire, Front
6	532 12 49-57	Fitting, Grease (Front Wheel Only)
7	532 12 49-59	Bearing, Flange (Front Wheel Only)
8	532 17 50-39	Cap, Axle (Front Wheel Only)
9	532 18 47-08	Tire, Rear
10	532 00 71-54	Tube, Rear (Service Item Only)
11	532 40 17-82	Rim Assembly, Rear
	532 14 43-34	Sealant, Tire (10 oz. Tube)
ΝΟΤΙ	E: All componen	t dimensions given in U.S. inches

All component dimensions given in U.S. inches 1 inch = 25.4 mm





Husqvarna

Consumer Wheeled Products - Limited Warranty

Husqvarna warrants to the original retail purchaser that this Husqvarna® product is <u>free from defects in material or workmanship</u> under normal use and maintenance from the date of retail purchase for the applicable Warranty Period shown on <u>Exhibit A</u>. This Limited Warranty may not be transferred to any subsequent purchaser of this Husqvarna® product. Certain components (e.g., engines and transmissions) are excluded from coverage, and other limitations apply, as described in this document. Husqvarna will repair or replace at its discretion, any defective product or part covered by the Limited Warranty, free of charge at any authorized Husqvarna Servicing Dealer/Center using original OEM Husqvarna replacement parts, subject to the limitations and exclusions described below. Husqvarna does not offer an over-the-counter exchange program.

DISCLAIMERS, LIMITATIONS AND EXCLUSIONS

1. **WARRANTY DISCLAIMER.** THIS LIMITED WARRANTY IS THE SOLE EXPRESS WARRANTY PROVIDED BY HUSQVARNA AND THERE ARE NO WARRANTIES WHICH EXTEND BEYOND THE DESCRIPTION ON THE FACE HEREOF, EXCEPT AS MAY BE PROVIDED BY LAW. THIS WARRANTY IS GIVEN <u>ONLY</u> BY HUSQVARNA, AND MAY BE MODIFIED ONLY BY HUSQVARNA. THIS LIMITED WARRANTY IS THE FINAL EXPRESSION OF OUR AGREEMENT, AND IS A COMPLETE AND EXCLUSIVE STATEMENT OF THE TERMS OF THAT AGREEMENT. THIS LIMITED WARRANTY GIVES YOU SPECIFIC LEGAL RIGHTS, AND YOU MAY ALSO HAVE OTHER RIGHTS WHICH VARY BASED ON LOCALITY

2. **LIMITED DURATION.** ANY WARRANTY THAT MAY BE IMPLIED BY LAW (INCLUDING ANY IMPLIED WARRANTY OF FITNESS FOR A PARTICULAR PURPOSE OR USE AND IMPLIED WARRANTY OF MERCHANTABILITY) IS LIMITED TO THE DURATION OF THE APPLICABLE WARRANTY PERIOD UNDER THIS LIMITED WARRANTY. SOME LOCALITIES DO NOT ALLOW LIMITATIONS ON HOW LONG AN IMPLIED WARRANTY LASTS, SO THE ABOVE LIMITATIONS MAY NOT APPLY TO YOU.

3. EXCLUSIVE REMEDIES. SOME LOCALITIES, INCLUDING THE PROVINCE OF QUEBEC, DO NOT ALLOW THE EXCLUSION OR LIMITATION OF LIABILITY FOR INJURY TO PERSON OR FOR DAMAGES RESULTING FROM THE FAULT OF THE MANUFACTURER AND/OR THE EXCLUSION OR LIMITATION OF INCIDENTAL OR CONSEQUENTIAL DAMAGES. AS SUCH, SOME OF THE FOLLOWING LIMITATIONS MAY NOT APPLY TO YOU. THE ABOVE REMEDIES ARE THE EXCLUSIVE REMEDIES FOR ANY BREACH OF THIS LIMITED WARRANTY. NO OTHER REMEDY, INCLUDING, BUT NOT LIMITED TO ANY SPECIAL, INCIDENTAL, INDIRECT OR CONSEQUENTIAL DAMAGES, FOR LOST PROFITS, LOST SALES, INJURY TO PERSON OR PROPERTY, OR ANY OTHER INCIDENTAL OR CONSEQUENTIAL LOSS SHALL BE AVAILABLE, AND ALL SUCH DAMAGES ARE HEREBY DISCLAIMED.

4. Engines, Transmissions and certain other components are NOT covered. This Limited Warranty does not cover any of the following:

(a) *Engines and Attachments*. Except where otherwise indicated on <u>Exhibit A</u>, all Engines and Attachments are not covered by this Limited Warranty. In most cases, these items are NOT manufactured by Husqvarna in which case they may be covered separately by their respective manufacturer's warranties if one is provided and included with the product at the time of purchase. All such claims must be submitted and sent to the appropriate manufacturer or as otherwise directed in those separate warranties. Husqvarna is not authorized to handle warranty adjustments or repairs on engines manufactured by Briggs & Stratton, Honda, Kawasaki, or Kohler (with the exception of models equipped with LCT engines). Husqvarna does not assume any warranty obligation of the other manufacturers' engines under this Limited Warranty.

(b) *Transmissions*. Except where otherwise indicated on <u>ExhibitA</u>, Transmission / Transaxle (including Drive Systems) are not covered by this Limited Warranty. In most cases, these items are NOT manufactured by Husqvarna in which case they may be covered separately by their respective manufacturer's warranties if one is provided and included with the product at the time of purchase. The following transmission / transaxle manufacturers, Dana, Hydro-Gear, Tuff-Torq provide a warranty for the transmission / transaxle to the ultimate purchaser or to Husqvarna. Husqvarna will assign the transmission / transaxle manufacturer's warranty or any rights thereof to the original purchaser of the unit. To obtain transmission / transaxle warranty service, first contact the retailer who you purchased the unit from. Should you require assistance or have any questions concerning transmission / transaxle warranty coverage, contact Husqvarna directly at our website www.husqvarna.com or call 800-487-5951 (US) or 800-805-5523 (Canada) for an authorized Husqvarna service provider. All such claims must be submitted and sent to the appropriate manufacturer or as otherwise directed in those separate warranty for the above listed manufacturers (for exceptions - see <u>Exhibit</u> A).

(c) *Expendable Parts*. This Limited Warranty does not cover general maintenance parts and items ("<u>Expendable Parts</u>"), including without limitation spark plugs, bulbs, filters, lubricants, starter cords, belts, blades, and blade adapters.

(d) *Emissions Control Components*. This Limited Warranty does not cover <u>Emissions control</u> equipment and components to the extent regulated by the U.S. Environmental Protection Agency or similar state, provincial or federal agencies. Such equipment and components are covered by a separate emission control warranty statement supplied with your new product. Please consult this separate warranty statement for details.

5. Any COMMERCIAL, INSTITUTIONAL, AGRICULTURAL, INDUSTRIAL, INCOME PRODUCING, or RENTAL use will result in either No Warranty or a Shortened Warranty Period. Depending on the product, there is either NO WARRANTY (whether statutory, contractual or otherwise) or a reduced warranty if the product is used for commercial, institutional, agricultural, industrial, income producing, or rental purposes and, in such circumstances, this Limited Warranty is offered instead of and replaces any warranty regime provided for by law. Please refer to Exhibit A.

6. **Reconditioned or Refurbished Products have a 30 Day Limited Warranty.** Under this Limited Warranty, Certified Factory Reconditioned or Refurbished products have a 30 Day Limited Warranty for parts and labor for Non-Commercial Use. Products are only reconditioned at the Husquarna Factory.

7. **Owner's (Your) Responsibilities.** To preserve your rights under this Limited Warranty, you must exercise reasonable care and use of the product, including, following the preventative maintenance, storage, fuel and oil usages as prescribed in the enclosed operator's manual. For example, the following items are the Owner's responsibility and are <u>not</u> covered by this Limited Warranty:

- a. Set-up and pre-delivery service, and engine tune-ups;
- b. Adjustments after the first (30) thirty days of purchase and beyond, such as throttle cable, belt guides adjustments; and
- c. Preventative maintenance as outlined in the operator's manual.

In addition, you must cease using the product immediately upon any failure or damage. The product should be taken to an authorized Husqvarna servicing dealer prior to any further use.

8. **Damages resulting from normal aging, wear and tear or neglect are NOT covered.** The Limited Warranty does not cover damage other than that resulting from defects in material or workmanship. The following are NOT considered defects in material or workmanship, and therefore are NOT covered.

- (a) Abrasion to mower decks;
- (b) Tires damaged by external punctures;
- (c) Natural discoloration of materials due to ultraviolet light;
- (d) Damage to cutting equipment by way of contact with, rocks, or other non-approved materials and/or structures;

In addition, this Limited Warranty does not cover damages, malfunctions or failures resulting from abuse or neglect of the product related to or including any of the following:

- (e) Failure to provide or perform required maintenance services as prescribed in the operator's manual;
- (f) Abuse, misuse, neglect, modifications, alterations, normal wear, improper servicing, use of unauthorized attachments, Lack of lubrication or engine failure, due to the use of oils that do not meet Engine manufacturer's specifications;
- (g) Use of gasohol, containing methanol (wood alcohol). Gasohol which contains a maximum 10% ethanol (grain alcohol) or 15% MTBE (methyl/tertiary/butyl/ether) is approved;
- (h) Use of ether or any starting fluids;
- (i) Pressure cleaning or steam cleaning the product;
- (j) Use of spark plugs other than those meeting emission performance requirements listed in the operator's manual;
- (k) Tampering with engine speed governor or emission components, or running engines above specified and recommended engine speeds as listed in your operator's manual;
- (1) Operation of the unit with improperly installed/removed or modified cutting shields, guards, or safety devices;
- (m) Any removed/damaged air filter, excessive dirt, abrasives, salt water, moisture, corrosion, rust, varnish, stale fuel, or any adverse reaction due to incorrect storage procedures;
- (n) Failures due to improper set up, pre-delivery service or repair service by anyone other than an authorized Husqvarna servicing dealer during the warranty period;
- (o) Dirt contaminated grease or oil, use of incorrect type of greases or oils, failure to comply with recommended greasing intervals, water or moisture damage, and/or improper storage;
- (p) Sprayers pumping or spraying caustic or flammable materials, lack of or broken strainers; or
- (q) Continued use of product, after initial operational problem or failure occurs.

9. **Reinforced Stamped (Armor Protected) 10 Year Limited & Fabricated Limited Lifetime, Deck Warranties.** These Limited Warranties are for the deck shell only – mechanical components/parts such as belts, pulleys, spindle housings, bearings, blades, rods, height adjusters, caster/anti scalp wheels etc... are NOT covered. The Limited Lifetime Warranty does not cover damage other than that resulting from defects in material or workmanship. The following are NOT covered:

- (a) Abrasion to mower decks, including sand wear;
- (b) Damage to cutting equipment by way of contact with, rocks, or other non-approved materials and/or structures;
- (c) Rust and corrosion; and
- (d) Natural discoloration of paint or other materials due to ultraviolet light.

HOW TO OBTAIN SERVICE

10. Authorized Husqvarna Servicing Dealer/Center. In order to obtain warranty coverage it is your responsibility (at your expense) to deliver or ship your Husqvarna unit to an authorized Husqvarna Servicing Dealer/Center and arrange for pick-up or return of your unit after the repairs have been made. If you do not know the location of your nearest authorized Husqvarna Servicing Dealer, call Husqvarna, at 1-800-487-5951 during the hours of 8:00 AM to 8:00 PM Eastern Standard Time, or visit <u>www.husqvarna.com</u>. Should you require assistance or have questions concerning this Limited Warranty, you may contact us at 800-487-5951 (US) or 800-805-5523 (Canada) during the hours of 8:00 AM to 8:00 PM Eastern Standard Time or contact us through the web at www.husqvarna.com.

11. **Documentation Required.** You must maintain and present Proof of purchase (including date, product model and, if applicable, engine serial number) to an authorized Husqvarna Servicing Dealer for warranty service under this Limited Warranty. Proof of purchase rests solely with you. Husqvarna encourages you to register your product online at <u>www.usa.husqvarna.com</u> (US & Canada) to help ensure, among other things, that you can be notified of important product information. However, registering your product is not a condition of warranty service.

Husqvarna Professional Products, NA, Inc. 9335 Harris Corners Parkway, Suite 500, Charlotte, NC28269

Consumer Wh	Consumer Wheeled Limited Warranty Chart 2012		
Product/Component	Consumer (personal, household use only)	Commercial (any commercial, professional, institutional, agricultural, or income producing use, other than Rental Use)	Rental (any rental usage)
Riding Lawn Tractors:		Kentar USE)	
Frame, Chassis, Front Axle	5 Years	No Warranty	No Warranty
Engine*	*	*	*
Transmission (if made by Husqvarna/Peerless)	3 Years	No Warranty	No Warranty
Transmission (if third party)**	**	**	**
XLS Models only - stamped deck shell. Armor			
Protected Limited Warranty	10 Years	No Warranty	No Warranty
Fabricated Deck shell. Limited Lifetime Warranty	***	No Warranty	No Warranty
Battery	1 Year Pro-rated	No Warranty	No Warranty
Other Non-Expendable Components	3 Years	No Warranty	No Warranty
Residential Zero Turn Mowers (RZ Only)		into trainanty	no mananty
Engine*	*	*	*
Transmission **	**	No Warranty	No Warranty
RZ4623 (967009801 & 967009802) RZ5426 (967003601 & 967003602) - stamped deck		No Wanany	No Wanding
shell. Armor Protected Limited Warranty	10 Years	No Warranty	No Warranty
Fabricated Deck shell. Limited Lifetime Warranty	***	No Warranty	No Warranty
Battery	1 Year Pro-rated	No Warranty	No Warranty
Other Non-Expendable Components	3 Years	No Warranty	No Warranty
Residential Zero Turn Mowers (MZ & EZ)	5 1 Cars	No Warranty	No wantanty
Engine*	*	*	*
Transmission **	**	**	**
MZ5424S & MZ5425S (967003901 & 25021) - stamped deck shell. Armor Protected Limited			
Warranty	10 Years	No Warranty	No Warranty
Fabricated Deck shell. Limited Lifetime Warranty	***	No Margarety	No Monsort
Battery		No Warranty	No Warranty
Other Non-Expendable Components	1 Year Pro-rated 3 Years	No Warranty 1 Year	No Warranty No Warranty
LE475 Edger, Tillers, Snow Throwers	5 Tears	i ieai	NO Waitanty
Engine*	*	*	*
Other Non-Expendable Components	2 Years	90 days	90 days
Tiller Tines	2 1 eais	No Warranty	No Warranty
Walk Behind Mowers, High Wheel Trimmer		No Warranty	NO Waitanty
Engine*	*	*	*
Battery	1 Year Pro-rated	No Warranty	No Warranty
Other Non-Expendable Components	3 Years	No Warranty	No Warranty
Hovering Trimmers	5 1 6813	No Warranty	NO Warranty
Engine*	*	*	*
Other Non-Expendable Components	2 Years	1 Year	90 days
Front Mounted Deck Riders	2 1 ears	i i eai	90 days
Engine*	*	*	*
Transmission	2 Years	No Warranty	No Warranty
Other Non-Expendable Components	2 Years	No Warranty	No Warranty
Cultivators	2 10013		
Battery	1 Year Pro-rated	No Warranty	No Warranty
Other Non-Expendable Components	2 Years	No Warranty	No Warranty
Pressure Washers	210013		
Model 5525PW:			
Engine*	*	*	*
Pump	2 Years	No Warranty	No Warranty
Other Non-Expendable Components	2 Years	No Warranty	No Warranty
All other Pressure Washers (6027PW, 9032PW, 134	0PW)	No Wananty	No Wallanty
Engine*	*	*	*
Pump	2 Years	2 Years	No Warranty

Generators				
	Engine*	*	*	*
		*2 Years (2nd Year Parts		
	Other Non-Expendable Components*	Only)	*2 Years-1365GN (2nd Year Parts Only)	No Warranty
Spreaders				

Consumer Wheeled Limited Warranty Chart 2012			
	Consumer (personal, household use only)	Commercial (any commercial, professional, institutional, agricultural, or	Rental (any rental usage)
Product/Component		income producing use, other than Rental Use)	
Spreader	1 Year	1 Year	1 Year
Robotic Mowers			
Robotic Mower	2 Years	90 days	90 days
Battery	1 Year	1 Year	1 Year
Parts & Accessories (if purchased)			
Accessories (e.g., grass catcher, bumper guard accessories, etc.	1 Year	No Warranty	No Warranty
Parts (e.g., belts, blades, etc.)	30 days	No Warranty	No Warranty
Parts & Accessories (if replaced in Warranty Service) Replacement parts and/or accessories provided under this Limited Warranty are warranted only for the BALANCE of the warranty period applicable to			
the part or accessory that was replaced.	See to left	See to left	See to left
	Consumer	Commercial	Rental

* See Separate Engine Manufacturer's or Manufacturer's warranty. LCT Engines on specific Snow Throwers & Tillers, warranty through Husqvarna.

** See reference 1 (b) of the warranty statement.

RZ - Two (2) Year Consumer warranty, parts & labor, with Hydro-Gear Distributor network.

EZ - One (1) Year Commercial warranty, parts & labor, with Husqvarna.

Two (2) Year Consumer warranty, parts & labor, with Hydro-Gear Distributor network.

MZ - Two (2) Year Commercial warranty, parts & labor, with Hydro-Gear Distributor network.

*** "Limited Lifetime Warranty" on Tiller tines and Fabricated Deck shell is for the life of the product or 7 (seven) years after the last date of the complete unit's final production, whichever comes first. Deck Shell replacement will be limited to a maximum of two (2) decks within the Limited Lifetime Warranty.

Armor Protected Stamped Deck Shell Example Below



Fabricated Deck Shell Example Below



Armor Protected Stamped Deck Shell Reinforced area

Stamped Deck Shell below, NOT reinforced



